

LOUISIANA



2018 PROGRESS REPORT

TOTAL COUNTS
BICYCLE FRIENDLY COMMUNITIES
BICYCLE FRIENDLY BUSINESSES
BICYCLE FRIENDLY UNIVERSITIES



REGION: SOUTH

2018 Progress Report

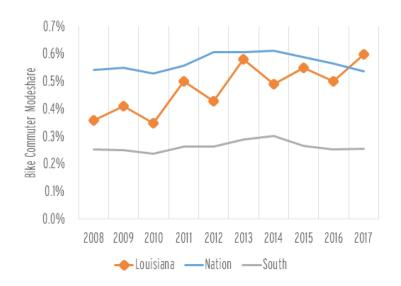
Lousiana has a marked divergence in its federal data indicators.

On the positive side, Lousiana has the second best trend in increased rate of bicycling to work out of all states over the last ten years.

On the negative side, the rate of bicyclist traffic fatalities and the state's use of federal funds for bicycling and walking are moving in the wrong direction.

Most worrying is the pronounced dip in the use of federal funds for bicycling and walking starting in 2011, just two years after the state adopted a statewide bicycle and pedestrian plan. While many states had a dip in their use of federal funds after changes to federal funding under MAP-21, Lousiana has taken much longer than average to recover and is still well below either the national or Southern regional average.

Federal Data on Biking		Ten-Year Trend	Ten-Year Rank
Ridership	0.5% of commuters biking to work	One of 5 largest increases in bike commuting	24/ 50



Bicycle Friendly Actions ✓ = New Progress in 2018		
Complete Streets Law / Policy	Yes	
Safe Passing Law (3ft+)	Yes	
Statewide bike plan in last 10 years	Yes	
Bicycle Safety Emphasis Area	No	
2% or more fed funds on bike/ped (in last five fiscal years)	No	

Featured Statewide Member - Active Advocacy Organizations and Bicycle Clubs

There is currently no statewide advocacy organization in Louisiana that is a member of the League of American Bicyclists.

There are 3 local advocacy organizations that are members of the League in Louisiana:

- Bike Baton Rouge,
- · Bike Easy, and
- Bike Lafayette.

In addition there are 3 bicycle clubs that are members of the League in Louisiana:

- Baton Rouge Bicycle Club,
- · Crescent City Cyclists, and
- Kisatchie Bicycle Club.

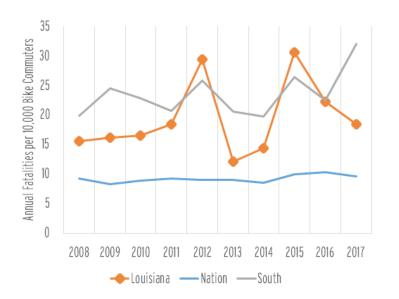


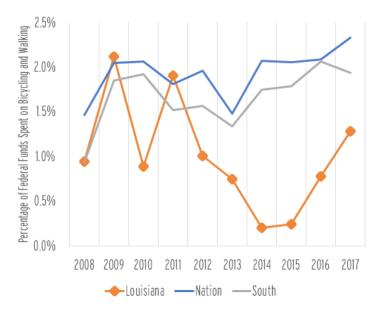
Louisiana 2018 PROGRESS REPORT

This Progress Report provides an update on Louisiana's efforts related to bicycling. A full report card based upon a comprehensive survey is available at: http://bikeleague.org/content/state-report-cards

Federal D	ata on Biking	Ten-Year Trend	Ten-Year Rank
Safety	19.4 fatalities per 10k bike commuters	One of 10 most more dangerous	41 /50

	Federal Data on Biking		Ten-Year Trend	Ten-Year Rank
	Spending	1% of FHWA spending on biking and walking	Slight decrease in funding	43 /50





Featured Agency - Louisiana Department of Transportation and Development

The Louisiana Department of Transportation and Development estimates that it spends substantially more on bicycle and pedestrian projects than is reported by FHWA data. The LADOTD estimate is "~3 million annually for our Safe Routes to Public Places program, ~7 million annually for Transportation Alternatives and ~1 million annually for ADA program not including the general HSIP, Urban Systems or the non-infrastructure/planning projects."

These estimates and other updates can be found in a great 2018 Complete Streets Update that summarizes performance measures for biking and walking in the state: http://wwwsp.dotd.la.gov/Inside_LaDOTD/Divisions/Multimodal/Highway_Safety/Complete_Streets/Complete%20Streets%20Legislative%20Reports/2018%20Final%20Legislative%20Update.pdf.

Current biking and walking efforts are being organized under the Complete Streets Implementation Action Plan which will include a department-wide Complete Streets training; technical design training for engineers, planners, and project managers; and a 3-year implementation plan with clear and transparent targets.



Every member organization of the League of American Bicyclists gets free access to a powerful advocacy software package. In 2017, the League facilitated over a dozen actions that engaged thousands of people. In New Jersey, these efforts led to a law that requires that drivers are educated about bicyclist and pedestrian safety as part of their driver's license training.

Learn about current actions and how your organization can use our tools at https://bikeleague.org/TakeAction

The Bicycle Friendly States ranking is based on a comprehensive survey completed by state departments of transportation and state bicycling advocates. For more information, visit **bikeleague.org/states** or contact Ken McLeod at (202)-822-1333 or **ken@bikeleague.org**.